

Bangkok Dusit Medical Services (BDMS)

BLS Thai Corporate Day 2021

8 January 2021



## **Important Notice**

- The information contained in this presentation is for information purposes only and does not constitute an offer or invitation to sell or the solicitation of an offer or invitation to purchase or subscribe for share in Bangkok Dusit Medical Services Public Company Limited ("BDMS" and shares in BDMS, "shares") in any jurisdiction nor should it or any part of it from the basis of , or be relied upon in any connection with, any contract or commitment whatsoever.
- This presentation may include information which is forward-looking in nature. Forward-looking information involve known and unknown risks, uncertainties and other factors which may impact on the actual outcomes, including economic conditions in the markets in which BDMS operates and general achievement of BDMS business forecasts, which will cause the actual results, performance or achievements of BDMS to differ, perhaps materially, from the results, performance or achievements expressed or implied in this presentation.
- This presentation has been prepared by the BDMS. The information in this presentation has not been independently verified. No representation, warranty, express or implied, is made as to, and no reliance should be placed on, the fairness, accuracy, completeness or correctness of the information and opinions in this presentation. None of the BDMS or any of its agents or advisors or any of their respective affiliates, advisors or representatives, shall have any liability (in negligence or otherwise) for any loss howsoever arising from any use of this presentation or its contents or otherwise arising in connection with this presentation.
- This presentation is made, furnished and distributed for information purposes only. No part of this presentation shall be relied upon directly or indirectly for any investment decision-making or for any other purposes.
- This presentation and all other information, materials or documents provided in connection therewith, shall not, either in whole or in part, be reproduced, redistributed or made available to any other person, save in strict compliance with all applicable laws.



## **Contents**

BDMS Overview

**3Q20 & 9M20 in Review** 

Operational Statistics & Financial Highlights

Healthcare Industry

Company Background



## **BDMS Overview**

#### **BDMS**



#### **Overview**



**49 Hospitals** 



~ 8,600 Beds



11 Centers of Excellence



BDMS Wellness Clinic & Mövenpick BDMS Wellness Resort Bangkok



12,000+ Doctors 9,000+ Nurses 24,000+ Staffs



Pharmaceutical manufacturer and drug stores

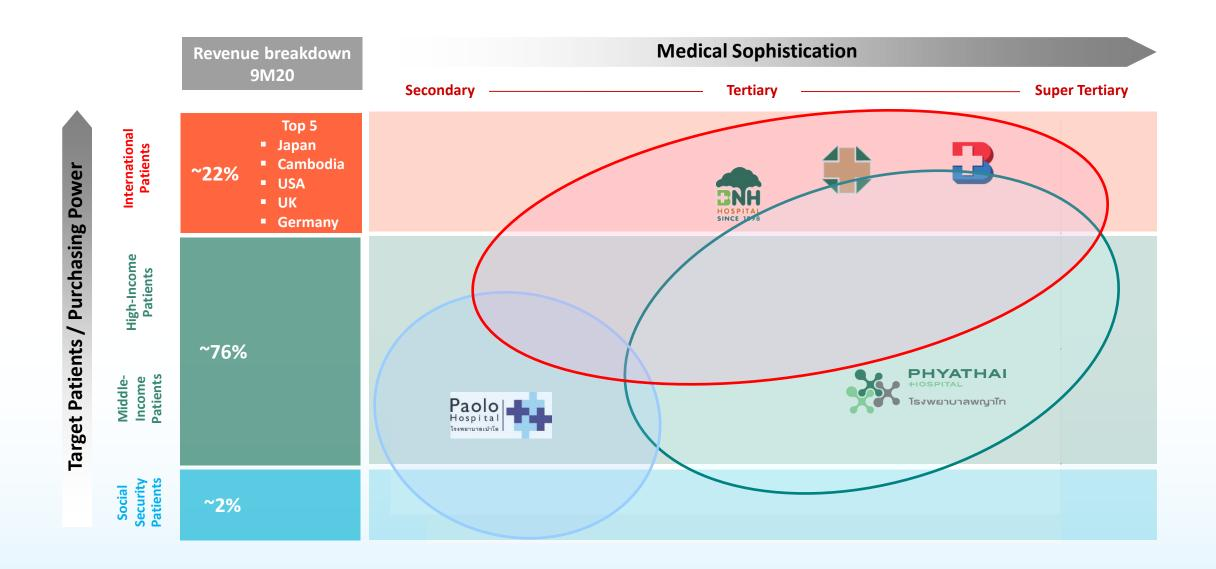
- Established on February 26, 1972
- Top 5 private hospital operators in the world by market capitalization
- Hub-and-Spoke model with an established patient referral system with the patients volume of
  - OPD visit ~ 30,500 patients a day
  - Average daily census ~ 4,100

Brand	No. of Hospitals	No. of Beds*
Bangkok Hospital	25	4,063
Samitivej Hospital	6	1,364
Phyathai Hospital	5	1,241
Paolo Hospital	6	1,008
BNH Hospital	1	144
Royal Hospital	2	130
Local Hospital	4	627

<sup>\*</sup> Maximum number of beds according to structure of the hospitals

## **Diversification of Patient Mix**





## **BDMS Complete Continuum of Healthcare**





## **Center of Excellence**



**Super Tertiary Care** 



**Secondary Care** 

**Promotive** 

**Preventive** 

**Early Detection** 

**Curative** 

**Transitional** 

Rehabilitative



**BDMS Wellness Clinic** 



**Bangkok International** 



**Chiva Transitional Care Hospital** 

**Non-Hospital Strategic Investment** 



**Sterile Drug Manufacturer & Distributor** 



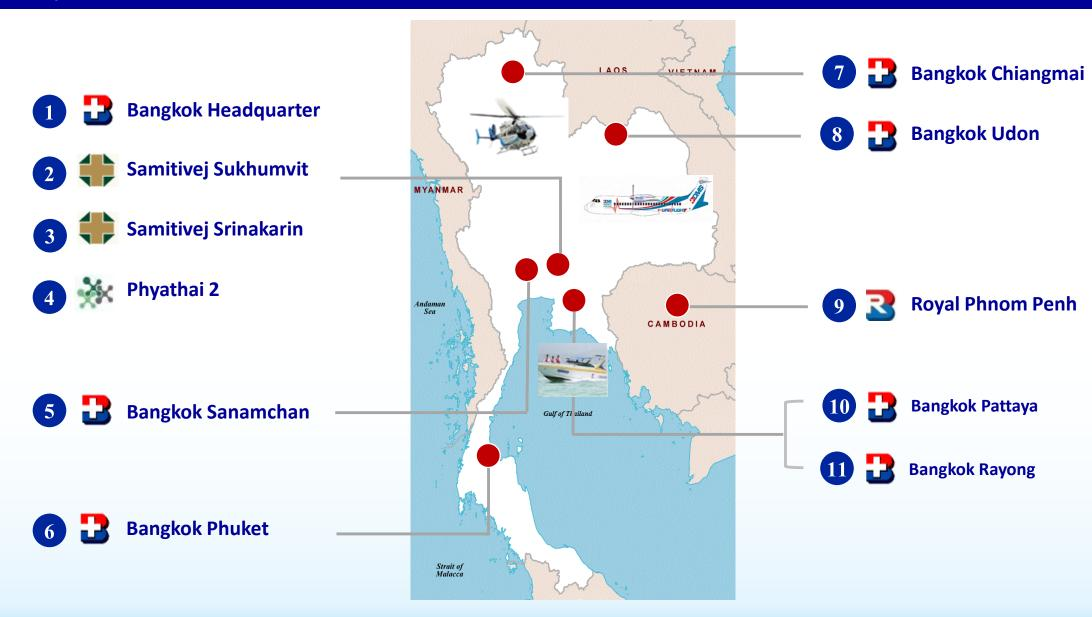
**Generic Drug Manufacturer** 



**Drug Store** 



#### **Development of 11 Center of Excellence**



## **Medical Cooperation**



#### **Local and International Partnership**

## **Oregon Health & Science University**

Collaboration on occupational health, pediatrics, rehabilitation, clinical simulation, preventive cardiology and dental



#### **MD Anderson**


Sister institution to support basic research, efficient treatment and exchange of knowledge



## Hannover **Medical School**

Collaboration for education and research on trauma and orthopedics







#### Dr. Keith L. Black

**Director of the Maxine Dunitz Neurosurgical Institute** at Cedars-Sinai

Collaboration on brain and nervous system



## SANO HOSPITAL Sano Hospital

Collaboration on Gastrointestinal Medicine



## **Nagoya University**

Collaboration for education and training



**Bangkok Dusit Medical Services** 





#### **Others**

- Kameda Medical Center
- Straumann Holding AG
- Takatsuki Hospital
- Other international & local institutions



## **Exclusive Health Insurance at BDMS Hospital Network**



#### My First Class Healthcare @ BDMS by Allianz Ayudhya







With Coverage limit up to 100 million Baht per year



Covers all medical treatments

#### **The Viriyah Insurance Program**



Maximum Benefit (THB)

: 1-5 MB









Viriyah Healthcare by BDMS


Maximum Benefit (THB)

: 100k-700k

### **Expanding Insurance Patient Base**



#### Patient Revenue by Payor: Increasing Insurance Portion with a Target to Reach 40% in the Next 3 Years



#### Partnership with Ping An Health Insurance (PAH) – To Bolster Chinese Patients to BDMS Hospital Network



- BDMS offers PAH members with a wide spectrum of medical care including cancer screening and treatment programs, cardiovascular procedures, neurological and orthopedic services
- This partnership would help bolster Chinese patients from 4th largest inter patients in 2019 to be one of the top 3 inter patients in the next 3 years



## Strategy & Projects in Pipeline

itegy at rejects in rip				
	Volume & Margin Driven	Innovati	on & Digital	Sustainability
Strategy	<ul> <li>Leverage more on Hub&amp;Spoke</li> <li>Center of Excellence</li> <li>Increase occupancy rate</li> <li>Expand insurance patient base</li> </ul>	<ul><li>Internationa</li><li>Smart Virtua</li><li>Health appli</li></ul>		<ul><li>Quality &amp; safety standard</li><li>Good corporate governance</li><li>Social responsibility</li></ul>
	2021	2022	2023	2024-2025
	<ul><li>49 Hospitals</li></ul>			<ul><li>~ 50 hospitals</li></ul>
	• ~ 9,000 beds			• ~ 9,500 beds
Projects in Pipeline				<ul><li>Samitivej</li><li>International Children</li><li>(102 beds)</li></ul>
riojecto in ripellile	Existing Hospital Expansion (Occu	pancy Rate > 80%)		
	(30 beds) O Bangkok Chanthaburi	Paolo Chokchai 4 (59 beds) Bangkok Udon (142 beds)	<ul><li>Phyathai Sriracha (100 beds)</li><li>Phyathai 1 (160 beds)</li></ul>	<ul><li>Expansion of our Network Hospitals</li></ul>
	(166 beds)			

## **BDMS Alternative Hospital Quarantine & Alternative State Quarantine**





Alternative Hospital Quarantine

30 Hospitals Bangkok 17

🚹 BHQ, WSH

SVH, SNH, STH, SCT

**₹** BNH

PT1, PT2, PT3, PTN

PLP, PLK, PLR, PLD, PLS, PLC

**East** 

6

BPH, BRH, BTH

SCH, SSH

M PTS

North/Northeast

3

BCM, BCR, BUD

South

4

BPK, BSI, BHH, BSH



Alternative State Quarantine

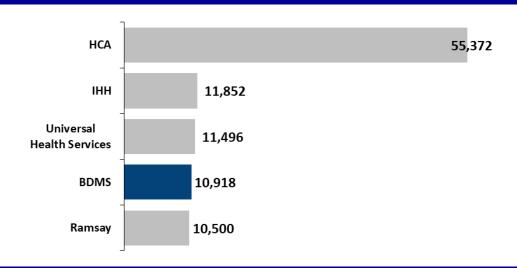
1 Resort Mövenpick BDMS
Wellness
Resort Bangkok
15 Day Homecoming
Health Watch




## **Global Hospital Rankings**



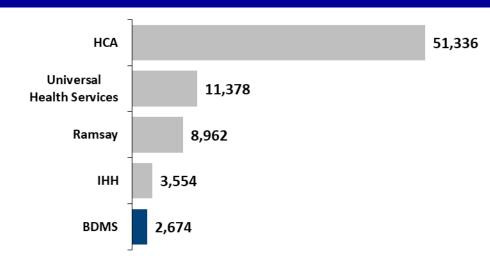
#### **Market Capitalization (USD mm)**



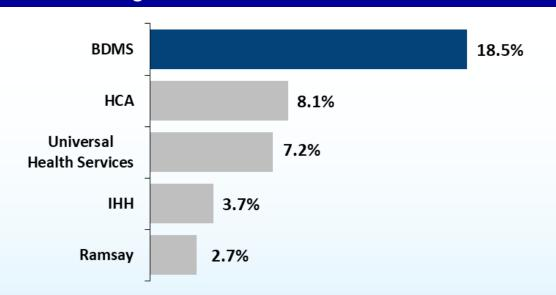
## **EBITDA Margin**



## Revenue (USD mm)



## **Net Profit Margin**



Remark: - Market capitalization as of 4 January 2021



## **3Q20 & 9M20 in Review**

## **3Q20 Operational Recap and Financial Summary**



#### **3Q20 Highlights**

	3Q20	
	% Chg	% to
		Revenue
Operating income	(22)%	
	THB 16,976 mm	
Patient revenue	(23)%	
	THB 16,071 mm	
Breakdown by location		
<ul><li>Bangkok &amp; Vicinity</li></ul>	(25)%	56%
<ul><li>Outside Bangkok</li></ul>	(18)%	44%
Breakdown by nationality		
<ul><li>Thai</li></ul>	(13)%	83%
<ul><li>International</li></ul>	(55)%	17%
Breakdown by type of patie	ents	
<ul><li>Outpatients</li></ul>	(15)%	49%
<ul><li>Inpatients</li></ul>	(28)%	51%

Remark: - Operating income is calculated from hospital revenue + revenue from sales of goods + other income

- All operational statistics are from BDMS management report

### **Profitability and Ratio**

(THB mm)	3Q20	3Q19	Chg. (yoy)
EBITDA	4,149	5,089	(18)%
EBITDA margin	24.4%	23.3%	
Share of profit from	66	291	(77)%
associates		231	(77)70
Core profit	1,787	2,890	(38)%
Core profit margin	10.5%	13.2%	

Remark: - Margin was calculated as a percentage of operating income

- Patient revenue decreased by 23% yoy mainly from impact of COVID-19 most notably on inter patients
- With continued cost containment measure, EBITDA margin increased from 3Q19
- Core profit decreased by 38% yoy mainly from decrease in share of profit from Bumrungrad Hospital Public Co., Ltd. ("BH")

## **9M20 Operational Recap and Financial Summary**



## 9M20 Highlights

	9M20	
	% Chg	% to
		Revenue
Operating income	(18)%	
	THB 50,956 mm	
Patient revenue	(19)%	
	THB 48,033 mm	
Breakdown by location		
<ul><li>Bangkok &amp; Vicinity</li></ul>	(21)%	56%
<ul><li>Outside Bangkok</li></ul>	(14)%	44%
Breakdown by nationality		
<ul><li>Thai</li></ul>	(10)%	78%
<ul><li>International</li></ul>	(40)%	22%
Breakdown by type of pati	ents	
<ul><li>Outpatients</li></ul>	(15)%	47%
<ul><li>Inpatients</li></ul>	(21)%	53%

## **Profitability and Ratio**

(THB mm)	9M20	9M19	Chg. (yoy)
EBITDA <sup>(*)</sup>	11,526	14,051	(18)%
EBITDA margin <sup>(*)</sup>	22.6%	22.6%	
Share of profit from associates	247	775	(68)%
Core profit	4,813	7,680	(37)%
Core profit margin	9.4%	12.3%	
Non-recurring items	13	5,514	(100%)
Net profit	4,827	13,195	(63)%
Net profit margin	9.5%	21.2%	

<sup>(\*)</sup> Excluding non-recurring items

#### Non-recurring items

- 9M20: Gain on partially disposed an investment in BH
- 9M19: Gain on sales in Ramkhamhaeng Hospital Public Co., Ltd. ("RAM"), provision for employee benefits and one-time expenses in finding land to locate electricity sub-station

#### **BDMS Continued Cost Containment Measures in 2H20**



O1 Clinical, Non-clinical Staff & Doctor Related Expenses

- Maintain Zero OT policy and freeze full-time headcount
- Encourage staff to use holiday leave or leave without pay
- Decrease minimum guarantee of doctors
- **02** Reduction of Non-Essential Expenses
  - Continue to decrease marketing, repair & maintenance and other expenses
  - Reduction of all meeting allowance
  - Reduce normal CAPEX spending of around THB 2 bn in 2020
  - Delay some investments especially renovation and supporting projects

Cash Flow Management

**CAPEX** 

**Operating** 

**Expenses** 



Maintain healthy liquidity level to support on going operations amidst uncertainty



# Operational Statistics & Financial Highlights

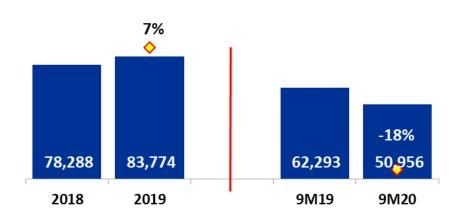
## **Operating Income Growth**

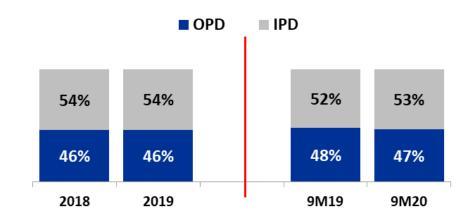


**Operating Income** 

(THB mm)

#### **Revenue Breakdown by Patient Types**





- 9M20 Operating income decreased by 18% yoy mainly from
  - Patient revenue decreased by 19% yoy due to decrease in patient volume which affected by COVID-19 outbreak
    - Revenue from Bangkok & Vicinity hospitals decreased by 21% while outside Bangkok hospitals decreased by 14% yoy
    - Revenue from Outpatients decreased by 15% while inpatients decreased by 21% yoy
- Operating income improved in 3Q20 comparing to 2Q20 mainly from Thai and expatriates patients

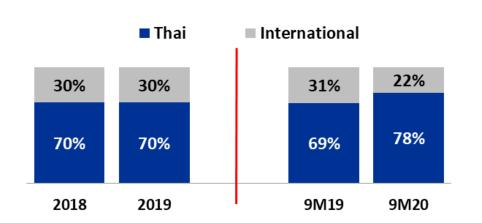
#### **Thai and International Patients**

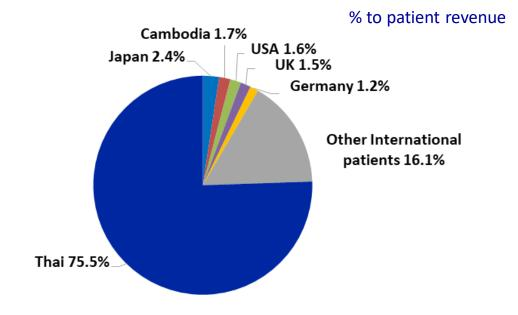
## Bangkok Dusit Medical Services

#### **Revenue Contribution by Nationality**

#### **Top 5 Nationality contribution in 9M20**

% to patient revenue



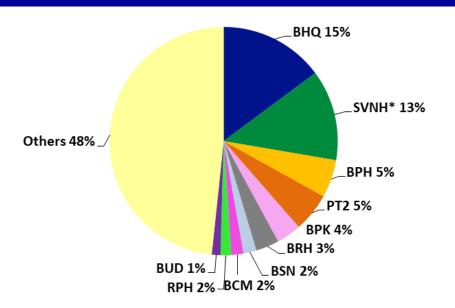


- In 9M20, Inter patients decreased by 40% yoy while Thai patients decreased by 10% yoy
  - The significant decrease was in 2Q20 due mainly to travel restrictions and national lockdown.
- Key reasons for negative growth in Inter patient revenue are Middle East (-74% yoy), Myanmar (-65%) and Australia (-54%)

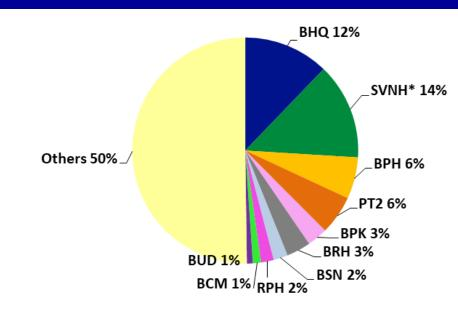
## **Diversified Sources of Revenues and Profitability**



#### **CoE Operating Income Contribution in 9M20**



#### **CoE Total EBITDA Contribution in 9M20**



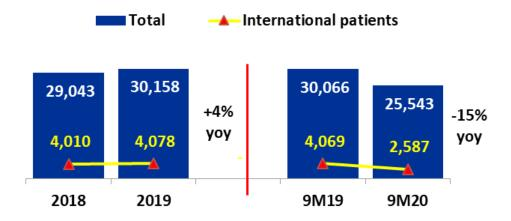
- In 9M20 revenue from Center of Excellence (CoE) decreased 23% yoy, decrease higher than a decrease of total operating income due to higher portion of international patients
- Top 3 CoE revenue of BHQ, SVNH and BPH decreased 32%, 20% and 17% yoy respectively

<sup>\*</sup> SVNH included SVH and SNH performance

## **Operational Statistics**

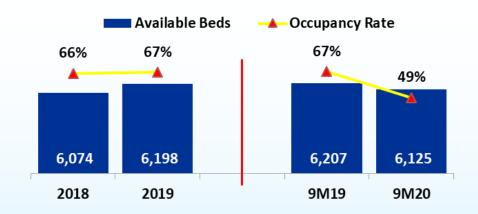
## Bangkok Dusit Medical Services

#### **Number of OPD Visits per Day**

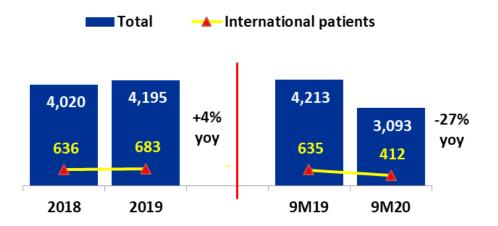


Remarks: - Including social security

#### **Occupancy Rate Based on Available Beds**



#### **Average Daily Census (ADC)**



Remarks: - Including social security while excluding new born patients

#### **Average Length of Stay (days)**



## **Profitability Trend**

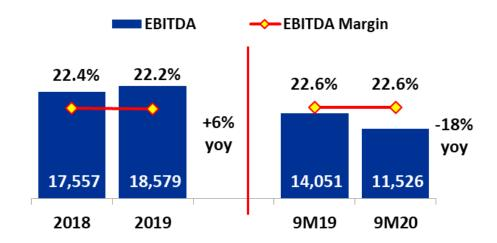
**EBITDA & EBITDA Margin \*** 

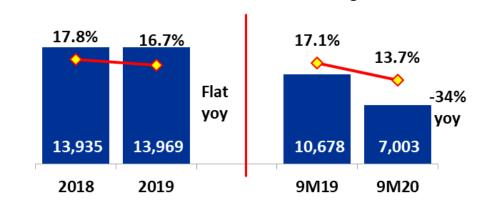
(THB mm)



Bangkok Dusit Medical Services

(THB mm)



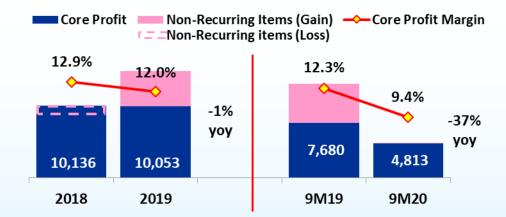


→ EBIT Margin

EBIT

#### **Core Profit & Core Profit Margin \***

(THB mm)



#### **Commentary**

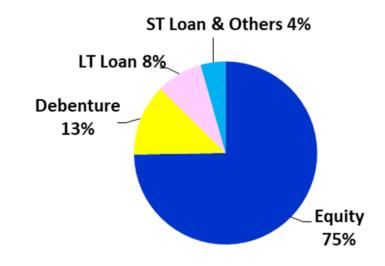
In 9M20, core profit was THB 4,813 million, decreased by 37% yoy. If including non-recurring items of THB 13 million in 9M20 and THB 5,513 million in 9M19, net profit decreased 63% yoy

\* Excluding non-recurring items

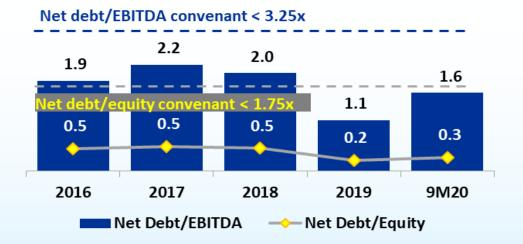
## **Capital Management**

## Bangkok Dusit Medical Services

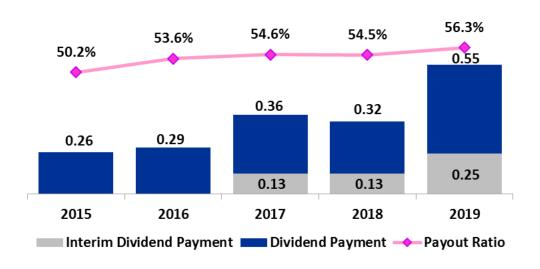
#### **Capital Structure as of Sep 2020**



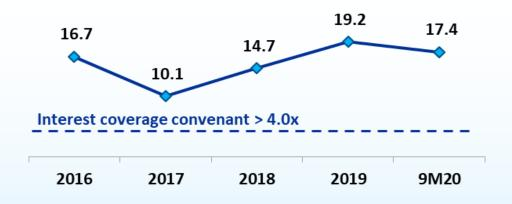
#### **Gearing Ratios: Well Within Covenants**



#### **Dividend Payment & Payout Ratio**



#### **Interest Coverage**





## **Healthcare Industry**

## **Opportunities in Thailand Healthcare Sector**



#### Despite sluggish local and global economy, Thai healthcare sector continues to be resilient

Rising Demand for Healthcare

- ✓ Aging demographics and increasing non-communicable diseases
- ✓ Growing medical tourism from capable medical personnel, convenient infrastructure and value for money

**Positive Private Health Insurance Momentum** 

- ✓ Co-operation between insurance companies and local hospitals driving private health insurance penetration
- **✓** Thai Government tax break on premium for health insurance

**Preventive Trend** 

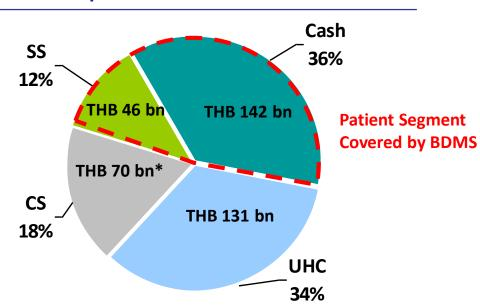
- ✓ Increasing health conscious lifestyle
- ✓ Focusing on precision medicine, wellness, early detection and exercise including mental health awareness

**Health Tech** 

- **✓** Smart hospitals
- ✓ Mobile health application helps increase healthcare accessibility

## **Healthcare Segments in Thailand**





Source: National Health Security Office (NHSO), The Office of the National Economic and Social Development Board (NESDB) and Social Security Office (SSO)

\* BDMS estimated

Universal Healthcare Coverage (UHC)	A welfare program for Thai people to receive medical coverage for IPD and OPD care at registered facilities
Civil Servant (CS)	A welfare program provided to employees of governments and state-owned enterprises
Social Security Scheme (SS)	Minimum requirement of healthcare provided to employees of private companies
Private Healthcare (Cash)	Proportion of Thai population not covered or choose not to use public healthcare schemes (UHC, CS and SS), though may have private insurance coverage

## **Thailand Healthcare Demand and Supply**

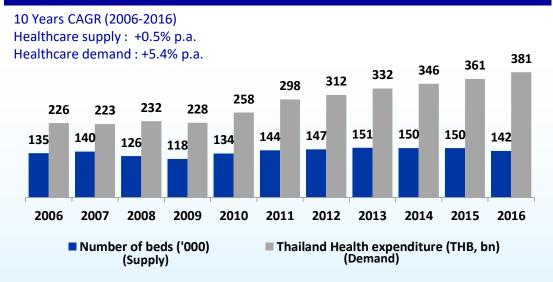
#### **Healthcare Supply in Thailand (2020)**

	# of Hospitals	# of Beds
Private	381	36,044
Public	899	97,791
Total	1,592	133,968

(Number per 10,000 population)	Thailand	Global
Doctor (2018)	8	15
Nurse (2018)	28	38
Bed (2016)	22	26

Source: WHO and Ministry of Public Health

#### **Healthcare Demand Growing Faster than Supply**



Source: NESDB and NSO

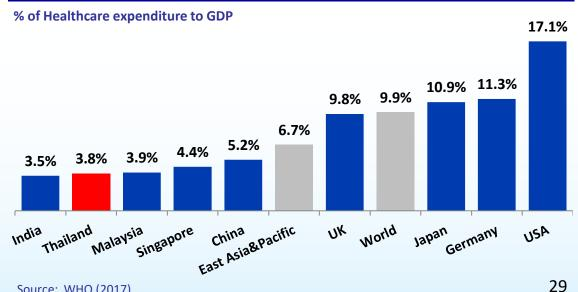


#### **BDMS Market Coverage (2020)**

	Total Private Beds	BDMS Registered Beds	Market Share
Bangkok	13,980	2,702	19%
Central	11,611	2,308	20%
South	2,863	729	25%
Northeast	3,318	384	12%
North	4,272	264	6%
Total	36,044	6,387	18%

Source: Department of Health Service Support, Ministry of Public Health

#### **Low Healthcare Penetration**

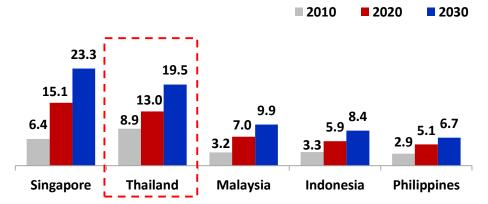


Source: WHO (2017)

## **Increasing Thailand Healthcare Demand**

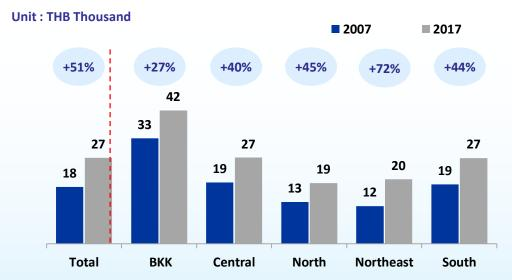
#### **Population Growth and Aging Profile**





Source: UN Population Database: 2015

#### **Thailand Monthly Income per Household**



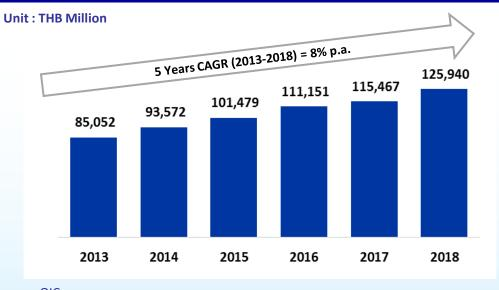
Source : NESDB



#### **Commentary**

- Aging population generates greater demand for healthcare expenditure
- Monthly income per household in Thailand increased by 51% during 2007-17. This would support growing demand for healthcare
- Health insurance reduces financial burden of out-of-pocket expense. Increasing trend for health insurance will benefit private hospitals

#### **Health & Personal Accident Insurance Premium**



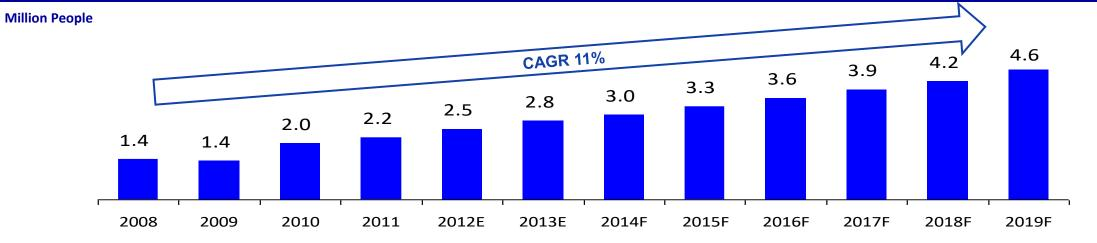
Source: OIC 30

#### **Medical Tourism**



31

#### **Increasing Trend of Medical Tourists to Thailand**

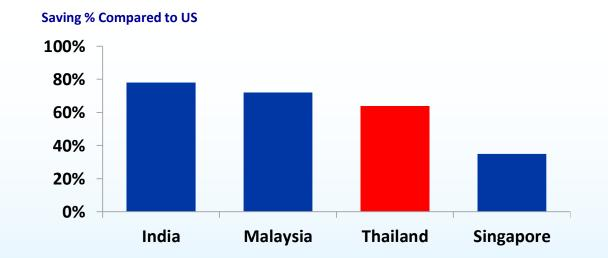


Source: EIC, SCB and Ministry of Commerce

#### **Medical Tourism as a Rising Phenomenon**

Procedures (In USD)	USA	Singapore*	Thailand	Malaysia*	India
Heart Bypass	123,000	17,200	15,000	12,100	7,900
Heart Valve Replacement	170,000	16,900	17,200	13,500	9,500
Knee Replacement	35,000	16,000	14,000	7,700	6,600
IVF Treatment	12,400	14,900	4,100	6,900	2,500

## **Saving as Compared to Other Medical Tourism Market**



Source: Medicaltourism.com (2019)

<sup>\*</sup> Excluding doctor fee

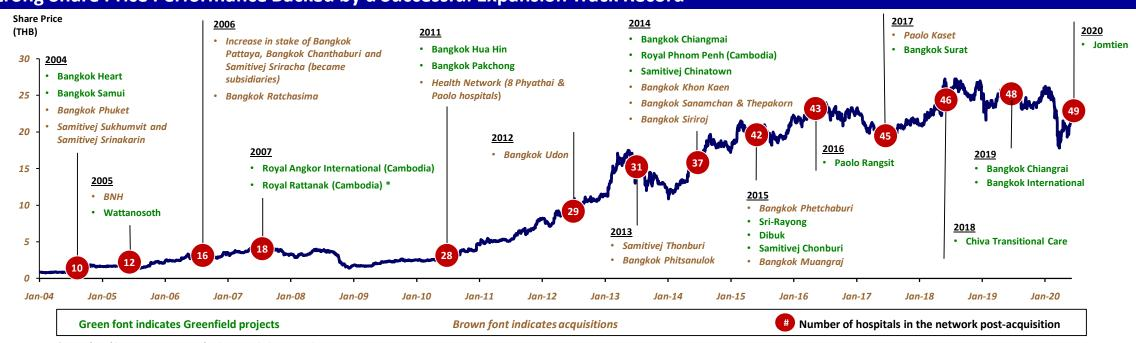


## **Company Information**

## Successful Track Record of Expansion Through M&A and Greenfield Projects

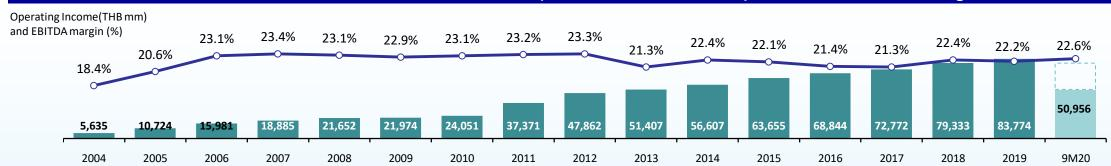


#### Strong Share Price Performance Backed by a Successful Expansion Track Record



<sup>\*</sup> Transfer of business to our new facility, Royal Phnom Penh

#### Solid Revenue Growth Over the Past Decade (2004-2019 CAGR of 19.7%) with Resilient EBITDA margin \*



Source: Derived from BDMS' financial statements

 $<sup>{\</sup>it *Excluding non-recurring items}$ 

## **Key Initiatives During COVID-19**

#### **Healthy BOT**



- A Healthy Bot, equipped with a camera and microphone, helps connecting patients under investigation in isolation unit to reduce human contact and to avoid cross infection
- The smart robot, available 24 hours, also helps ease the workload of clinical staffs



#### **Tytocare**

















- Tytocare is an innovative medical exam device in a modern, portable format, designed for use at home by anyone, anywhere
- It can online examination can check temperature, lung,
   heart and ears, throat and skin
- BDMS donated 200 TytoCare devices to use in public hospitals

## **Key Initiatives During COVID-19**



#### **Example of Our Services**



 Samitivej Virtual Hospital
 An online hospital providing realtime consultation with doctors via mobile phone application



Bangkok Hospital Delivery
 Services, a tele-consultation and in-home health services for blood sample, vaccination and medication



 Many hospitals in our network offer drive thru services for vaccination

## **Thailand Sustainability Investment (THSI)**



#### **BDMS Now Part of 2020 Thailand Sustainability Investment (THSI)**









Sustainability Investment (THSI) for the first year with outstanding performance on Environmental, Social and Governance (ESG) aspects, embracing more sustainable development practices into our business process



## **Shareholding Structure**

+}	DM	IS
Bangkok	Dusit Medical	Services

		% of Shareholding
1	Mr. Prasert Prasarttong-Osoth, M.D. and spouse	15.9%
2	Thai NVDR Co., Ltd.	8.3%
3	Bangkok Airways PCL and Bangkok Airways Holding Co., Ltd.	6.5%
4	The Viriyah Insurance PCL	5.9%
5	Miss Poramaporn Prasarttong-Osoth, M.D.	3.5%
6	Social Security Office	3.3%
7	Mr. Chirotchana Suchato, M.D. and spouse	2.5%
8	South East Asia UK (Type C) Nominees Limited	2.4%
9	UBS AG Singapore Branch	2.3%
10	Mr. Att Thongtang and spouse	2.1%
	Total	52.7%

#### **Investments**



## **Investments in Other Hospitals : - Listed Companies**

Bumrungrad Hospital PCL (BH)22.78%

## Non- Hospital Strategic Investments\*

## **Pharmaceutical Business**

<ul><li>A.N.B. Laboratories</li></ul>	100%	Sterile pharmaceutical product manufacturer & distributor
Save Drug Center	100%	Drugstore
<ul> <li>The Medicpharma</li> </ul>	87%	Generic pharmaceutical product manufacturer
<ul> <li>General Hospital Products PCL</li> </ul>	47%	Sterile pharmaceutical product manufacturer
Other Complimentary Business		
<ul> <li>National Healthcare Systems</li> </ul>	100%	Central lab, central supply chain, procurement & other shared services
<ul><li>Greenline Synergy</li></ul>	100%	Shared IT services
Bangkok Premier Insurance Broker	100%	Health & life insurance broker
Bangkok Helicopter Services	100%	Transportation of patients via helicopter services

\* Not included all BDMS' investments

## **Appendix**



## For More Information:- www.bangkokhospital.com

Group 1 (Bangkok&West&Cambodia)	Ownership	No. of Beds	Group 4 (North&Northeast)	Ownership No. of Beds	Group 6 (South)	Ownership No. of Beds
Bangkok Hospital	100% ]	373	26. Bangkok Chiangmai (BCM)	100%  175	44. Bangkok Phuket (BPK)	99.7% 🙆 266
2. Bangkok Heart Hospital	100%	97	27. Bangkok Ratchasima (BKH)	91.4% 171	45. Bangkok Siriroj (BSI)	100% 🥝 151
3. Wattanosoth Hospital - (BHQ)	100% - 📀	48	28. Bangkok Pakchong (BHP)	91.4% 31	46. Dibuk (DBK)	99.7% 100
4. Chiva Transitional Care	100%	52	29. Bangkok Udon (BUD)	100% 120	47. Bangkok Hat Yai (BHH)	98.8% 200
5. Bangkok International	100% ]	172	30. Bangkok Phitsanulok (BPL)	100% 195	48. Bangkok Samui (BSH)	100% 🥝 52
6. Bangkok Huahin (BHN)	100% 📀	64	31. Bangkok Khon Kaen (BKN)	100% 140	49. Bangkok Surat (BSR)	100% 150
7. Bangkok Sanamchan (BSN)	100%	210	32. Bangkok Chiangrai (BCR)	100% 80		
8. Thepakorn (TPK)	50.0%	100				
9. Bangkok Phetchaburi (BPR)	100%	255	Group 5		Group 7: Non-Hospital	
10. Bangkok Muangraj (BMR)	100%	142	33. Phyathai 1 (PT1)	98.6% 224	National Healthcare System	100%
11. Royal Phnom Penh (RPH)	100% 🥝	100	34. Phyathai 2 (PT2)	97.8%	Bio Molecular Laboratories	95.0%
12. Royal Angkor International (RAH)	80.0%	30	35. Phyathai 3 (PT3)	97.6% 267	3. The Medicpharma	87.1%
			36. Phyathai Sriracha (PTS)	74.2% 350	4. A.N.B Laboratories	100%
Group 2			37. Phyathai Nawamin (PTN)	99.8% 140	5. Save Drug Center (SDC)	100%
13. Samitivej Sukhumvit (SVH)	95.8%	311	38. Paolo Paholyothin (PLP)	100% 267	6. General Hospital Products	47.0%
14. Samitivej Srinakarin (SNH)	95.8%	400	39. Paolo Samutprakarn(PLS)	93.7% 200	o. General Hospital Floadets	17.676
15. Samitivej Sriracha (SSH)	70.1%	184	40. Paolo Chokchai 4 (PLC)	85.7% 169		
16. Samitivej Thonburi (STH)	64.0%	150	41. Paolo Rangsit (PLR)	100% 150	BDMS Wellness	
17. Samitivej Chonburi (SCH)	100%	260	42. Paolo Kaset (PLK)	100% 162	1. BDMS Wellness Clinic	100%
18. Samitivej Chinatown (SCT)	100%	59	43. Paolo Phrapradaeng (PLD)	84.0% 60	2. BDMS Wellness Resort	100%
19. BNH Hospital (BNH) 91.5% 🥝 14		144	43. Table Thapladacing (125)	54.070	(Mövenpick BDMS Wellness	Resort)
Group 3 (East)						
20. Bangkok Pattaya (BPH)	97.3%	400				
21. Bangkok Rayong (BRH)	100%	220				
22. Bangkok Chanthaburi (BCH)	99.7%	185				
23. Bangkok Trat (BTH)	99.8%	114				
24. Sri Rayong (SRH)	100%	195				
25. Jomtien (JTH)	100%	232				
						39

Remark:- Number of beds is structured beds